

Phone 952.215.3233 • Fax 877.289.3860 • support@metafarms.com

Removal Import- Used to Transfer Sows

Please see the procedure for Working with Sow Import Templates prior to importing any event. Using the Removal Import to Transfer Sows from site to site begins by filling out the Removal Import Template.

1	Α	В	С	D	E	F	G	Н
1	SowUnitCode	SowTag	Date	RemovalType	RemovalReason	RenameSowTag	RenameAltID	Location
2	Required	Required	Required	Required	Required			
3	string(10)	string(30)	Date	string(10)	string(10)	string(30)	string(30)	string(30)
4	1010							
5	GDU	1	7/1/2024	4	30			
6	GDU	2	7/1/2024	4	30			
7	GDU	3	7/1/2024	4	30			
8	GDU	4	7/1/2024	4	30			
9	GDU	5	7/1/2024	4	30			
			-1-1					

Column A – Is your Sow Unit Code and is required.

Column B – Is the Sow ID and is required.

Column C – Is the Date of the removal and is required. Format must be the same as the example.

Column D – Is the Removal Type. It is required and must be a number. Code 4 is for Transfers.

Column E – Is the Removal Reason. It is required and must match your Removal Reason Code in setup.

Column F – Is the Retag Sow ID. It is optional and can be letters or numbers.

Column G – Is the Retag Alt ID. This is for future use.

Column H – Is the Location. It is optional and must match your Stall Code in setup.

1	J	K	L	M	N	0	Р	Q
CondScore	Backfat	Weight	Flag	Comments	MovementID	EventCode	Prefix	Entity Code
integer	Numeric (9,2)	integer	String(10)	String(100)	String(30)	String(10)	string(10)	string(50)
					Gilt Transfer	GT	U	Н

Columns I - L - These are for future use.

Column M – Is for Comments. It is optional and can be letters and numbers.

Column N – Is for the Movement ID. It is required and can be letters and numbers.

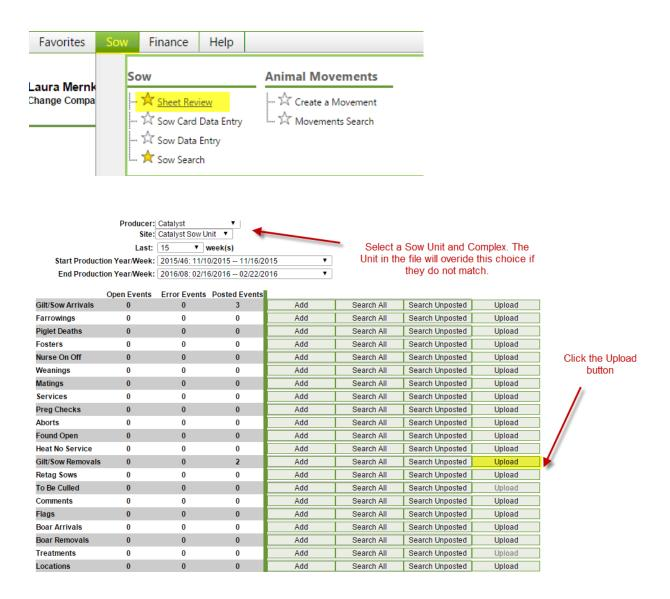
Column O – Is for the Event Code. It is required and must match the Event Code you have in setup.

1 | Page Updated: 7/15/2024

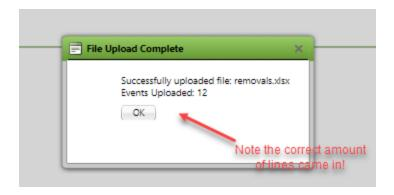
Column P – Is for the From/To Entity Prefix. It is required and must match your Prefix Code in setup.

Column Q – Is for the From/To Entity where the sows are going. It is required and must match your From/To Entities in setup.

Once you have your removal import file created, you are ready to import.

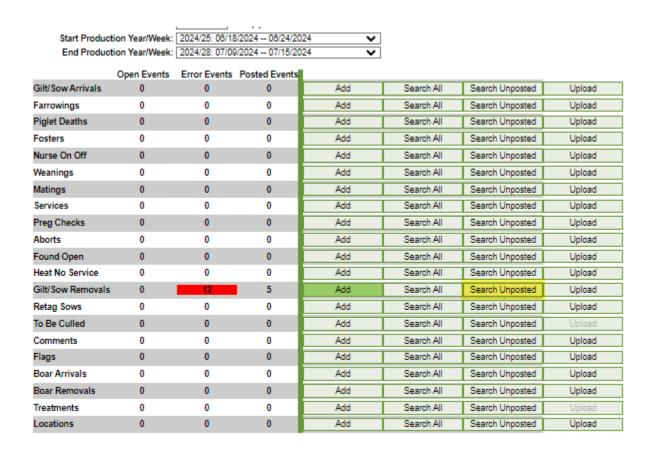






- ** If the correct number of rows did not upload, check your file for missing or invalid information. If you need to correct the file and upload it again, you will need to rename the file. You will also need to delete the previous incorrect file. You can do this by clicking Search Unposted and clicking Delete on the row of your import.
- ** Note you will not be able to delete it once it has been Posted.

If all rows are uploaded, continue with the process.

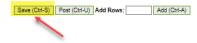




Review any errors and then click Save.

Event has been saved. You may continue data entry, POST the data, or return to EVENT ENTRY. Please review the warning messages.

Movement was SAVED without errors.



TOTAL									0					
Row#	Movement ID	*Movement Date	Applied Date	*From/To Prefix	*From/To Entity	Subgroup	Site	*Event Code	*Pig Count	Details	Sheet	Avg Wt	Total Wt	Avg Age - days
->1	Gilt TSF	7/1/2024	7/1/2024	U	GDU			ST	-12	Details	Removals			
2	Gilt TSF	7/1/2024	7/1/2024	U	н			ST	12	Details	(None)			

Next Error (Ctrl-M) 12 WARNINGS HAVE OCCURRED!											
TOTAL											
Row#	*Date	*Sow ID	<u>*Type</u>	*Reason Code	Retag ID	Comment	Stall	Crate	History		
1	7/1/2024	50	4	30					History		
2	7/1/2024	51	4	30					History		
3	7/1/2024	52	4	30					History		
4	7/1/2024	53	4	30					History		
5	7/1/2024	54	4	30					History		
8	7/1/2024	55	4	30					History		
7	7/1/2024	56	4	30					History		
8	7/1/2024	57	4	30					History		
9	7/1/2024	58	4	30					History		
10	7/1/2024	59	4	30					History		
11	7/1/2024	60	4	30					History		
12	7/1/2024	61	4	30					History		

There may be warnings if the sows being transferred have no events.

Once saved click the Details button on the top line of the movement and Post. This will remove the sows from the first site. Then Click the Details button on the second line and Post. This will arrive the sows at the second site.

